## **HW2 SERIES**

Wall Mount Humidity Sensors



The HW2 Series of humidity sensors for living space is a flexible multisensor platform for use with BAS controllers designed to accept 4 to 20mA, 0 to 5Vdc or 0 to 10Vdc outputs. HW2 Series sensors are available with three user interface options: touchscreen, LCD with three buttons and blank. Humidity and temperature sensors are included with all HW2 Series sensors.

#### **SPECIFICATIONS**

#### **OPERATING ENVIRONMENT**

Input Power	Class 2; 20 to 30 Vdc, 24 Vac, 50 to 60 Hz
Analog Output	Selectable 4 to 20 mA, 0 to 5 V, 0 to 10 V
Operating Temperature Range	0 to 50 °C (32 to 122 °F)
Operating Humidity Range	0 to 95% RH non-condensing
Housing material	High-impact ABS plastic
Terminal Block Torque	0.5 to 0.6 N-m (0.37 to 0.44 in-lbf)

#### **RH TRANSMITTER**

HS Sensor	Thin-film capacitive, replaceable	
Accuracy	±2% from 10 to 80% RH @ 25°C (77°I	
Hysteresis	1.5% typical	
Stability	$\pm 1\%$ @ 20°C (68 °F) annually for 2 years	
Output Range	0 to 100% RH	
Temperature Coefficient	$\pm 0.1\%$ RH/°C above or below 25 °C (77 °F) typical	

#### TEMPERATURE TRANSMITTER OPTION

Sensor Type	Solid state, integrated circuit	
Accuracy	±0.2 °C (±0.4 °F) typical	
Resolution	0.1 °C (0.1 °F)	
Range	0 to 50 °C (32 to 122 °F)	

DISPLAY MODELS	
Touchscreen	61 mm (2.4 in), color, backlit, capacitive, 240x300 px Setpoint: 0-10Vdc. Temperature, humidity or fan speed selectable Timeout override: Display timeout* Lockout override: Touchscreen/button lockout*
LCD	52mm (2.05 in), segmented with 3 buttons Setpoint: 0-10Vdc. Temperature, humidity or fan speed selectable Timeout override: Display timeout* Lockout override: Touchscreen/button lockout*

### Sensor element

Thin-film capacitive sensor element recovers from 100% saturation

### Interchangable element

Fully interchangeable element to 1% or 2% accuracy with NIST calibration certificate...no calibration

### **Flexible**

Polarity insensitive, two-wire 4 to 20 mA or 3-wire 0-5/0-10 Vdc versions...flexible systems compatibity...save time in the field, stock fewer devices

#### **APPLICATIONS**

- Controlling HVAC systems for improved comfort and energy savings
- Museums, schools, printing shops, and other locations requiring humidity control

# Field replaceable

Replace element in the field... maintain accuracy and minimize downtime

### Easy to install

Large wiring terminals on baseplate and snap-on covers with security screw simplify installation and service

### Calibration free

Calibration-free interchangeable NIST traceable HS element

Facilitating compliance with ASHRAE standards for environmental control and indoor air quality

#### **SETPOINTS\*\***

Temperature Setpoint	0 to 10V output Scale: 10 to 35 °C (50 to 95 °F) / 0 to 50 °C (32 to 122 °F)
Humidity	0 to 10V output
Setpoint	Scale: 0 to 100% RH
Fan Speed	0 to 10V output
Setpoint	Off 0V, Low 3.3V, Med. 6.7V, High 10.0V

#### **OVERRIDE**

override button

#### WIRING TERMINALS

Terminal Blocks	Screw terminals, 18-24 AWG
Screw Terminal Torque	0.2 N-m (2.0 in-lbF) max.

#### WARRANTY

#### **COMPLIANCE INFORMATION**

Agency Approvals	UL 916, European conformance CE: EN61000-6-2 EN61000-6-3 EN61000 Series - industrial immunity EN 61326-1 FCC Part 15 Class B, REACH, RoHS, RCM (Australia), ICES-003 (Canada)





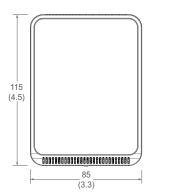


- \*DIP switch selectable..
- \*\* One setpoint type is selectable via DIP switch on display models only.



800.354.8556 | +1 503.598.4564 | sales@veris.com | intl@veris.com HQ0007678.C 0920

#### **DIMENSIONAL DRAWING**



#### **USER INTERFACE TYPES**



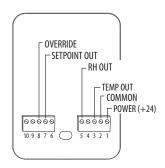




**HW2L/HW2T DISPLAY MODELS WITH TEMP TRANSMITTER** 

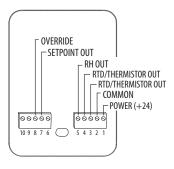
24 (0.9)

Wiring Diagram



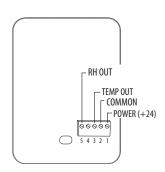
#### **HW2L/HW2T DISPLAY MODELS WITH RTD/THERMISTOR**

Wiring Diagram



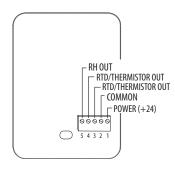
#### **HW2X WITH TEMP TRANSMITTER**

Wiring Diagram

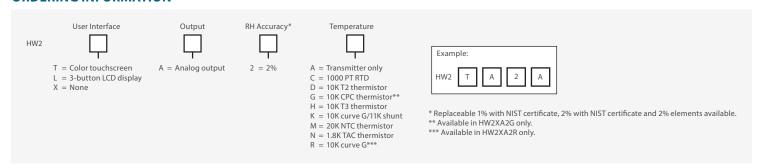


#### **HW2X WITH RTD/THERMISTOR**

Wiring Diagram



### **ORDERING INFORMATION**



#### **REPLACEABLE RH ELEMENTS**

MODEL	RH ACCURACY	CALIBRATION CERTIFICATE	DESCRIPTION
HS1N	±1%	Χ	Replaceable RH sensor, 1% with NIST certification
HS2N	±2%	Χ	Replaceable RH sensor, 2% with NIST certification
HS2X	±2%		Replaceable RH sensor, 2%

